






## Cosmo

A modern take on the traditional globe. Plinth, wall or ceiling mounted bulkhead, ideal for both indoor or outdoor applications.

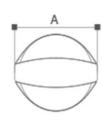
IP65

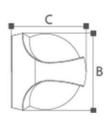
## Cosmo











## Features:

- High efficiency LED driver
- Salt spray corrosion tested
- Die-cast aluminium body
- Electrostatic powder coated
- Stainless steel fastenings
- Silicon gaskets
- UV stabilised impact resistant polycarbonate

## Specifications:

Voltage Input: 240VACTotal Consumption: 13w

• CCT: 4000K

Ingress Rating: IP65Warranty: 3 Years

Part Number	Watts (W)	Colour (CCT)	Product Dimensions (mm)	Frame Colour
LUMSNF124G	12	4000	A=200, B=200, C=180	Dark grey